

## HOW TO USE MICROSOFT TEAMS



## WHAT IS MS TEAMS?

It is a programme. We use it to join our online classes or have our speaking tasks.

You can download it to your computer, tablet or phone.









## How to login to MS Teams?



Follow the steps



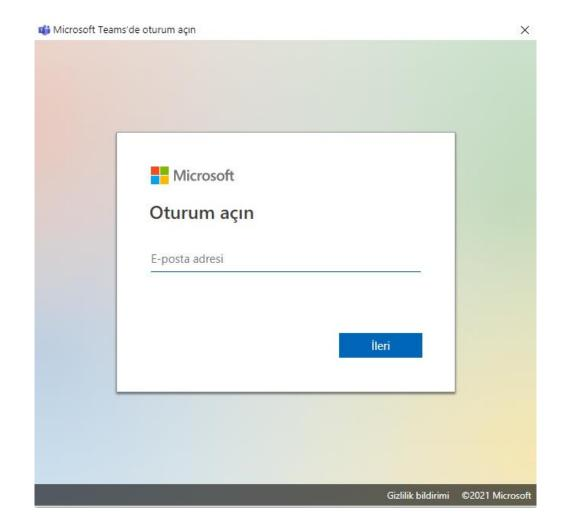




- First, download the programme or the app.
- Use your altinbas mail address to log in.

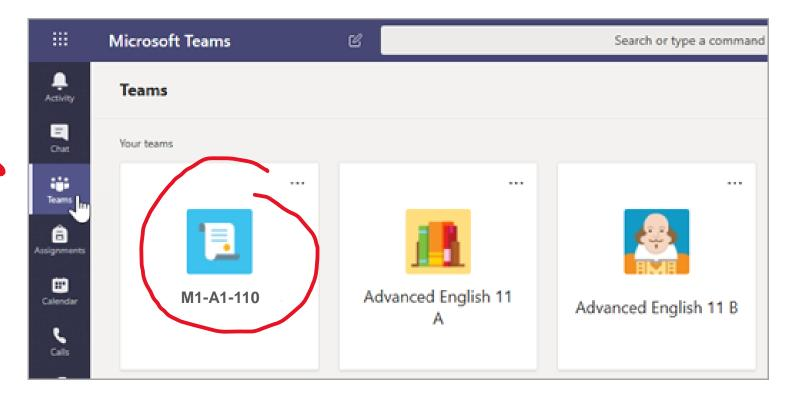
(e.g. 21.....@ogr.altinbas.edu.tr)

 Your password is the same as your altinbas mail password.





Your teacher will add you to your MS Teams class. Go to «Ekipler/Teams» to find your class and click on it



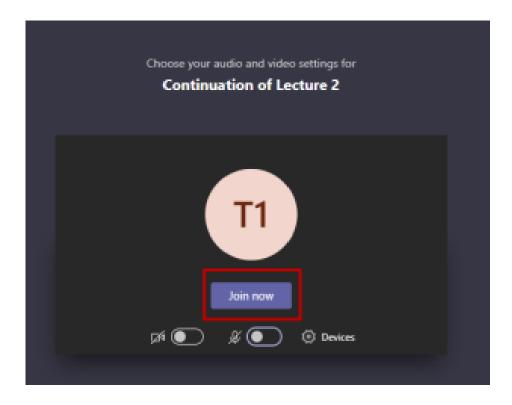


- Open your online class on MS Teams before your lesson.
- You will see the meeting, click «katıl/join» to join your class.





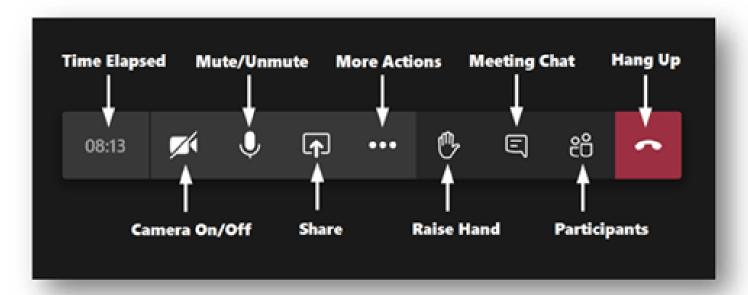
Click on «join now/şimdi katıl» and join the lesson.





• When you join your online class, you will see the bar below.

MS Teams control-What is this..?





## More features...

